"DEPLOYMENT OF DEPARTMENTAL INTERCOM USING IP TELEPHONY"

Mukund A. Ghogale

M.E. Student, Department of Electronics & Telecommunication G.H.Raisoni College of Engineering & Management, S.G.B. Amravati University, Amravati, Maharashtra, India

Dr. Prashant V. Ingole

Principal, G.H.Raisoni College of Engineering & Management, S.G.B. Amravati University, Amravati, Maharashtra, India

Shailesh N. Sisat

M.E. Student, Department of Electronics & Telecommunication G.H.Raisoni College of Engineering & Management S.G.B. Amravati University, Amravati, Maharashtra, India

ABSTRACT

The past decades we have witnessed a great progress towards applications of the wireless communication. It includes speech/ music transmission, computer related voice/music transmission. Wireless communication have been used in telephony such as cordless telephone, mobiles and Voice over IP (VoIP) is one of the most exciting new developments emerging within the telephony market. We are aware about the traditional PBX system. Traditional PBX systems can be replaced by IP PBX system in a cost effective way. Voice over IP (VoIP) has been implemented using different useful tools. One of the most efficient open source PBX systems is Asterisk PBX. Asterisk is released as open source under the GNU general public license (GPL) platform for IP PBX deployments. This paper provides architecture and deployment of IP PBX system using Asterisk.

Keywords: wireless communication, VoIP, wireless LAN, PBX, IP phone.

1. INTRODUCTION

Telephony history includes PSTN (public switch telephone network) which is based on circuit switching and data exchange network. It is very difficult to handle voice and data packets independently over the PSTN. The next trend developed in telephony to utilize all network resources is Voice over IP (VoIP) or IP telephony. It is used to transmit phone calls over the data network using Internet Protocol (IP). The term VoIP, not necessarily related to the internet; the protocol can be used on intranets and local area networks, in addition to both private and public wide area networks. IP-PBX is proposed system that includes the development of IP and soft switch which makes it possible to connect internet and telephone network.

2. IP-PBX SYSTEM

Deployment of departmental intercom using IP telephony includes configuration of IP-PBX server which is considered as soft switch that uses packet switching technology. The second necessary requirement is one or more internet phones. Its working principle includes registering the clients i.e. soft phones to the server using shared wireless LAN. When client needs to call, it sends connection request to the server. Server has all SIP address of the users which is used to connect an internal call or external call using VoIP service.

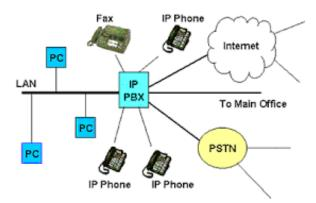


Figure 1: Architecture of IP PBX

Following are the advantages of IP-PBX over traditional PBX system.

- IP-PBX system is easy to install & configure as it is based on IP protocol.
- IP-PBX system provides significant cost savings using VoIP and Eliminate phone wiring in the case of addition of new phones in the network.
- Traditional PBX system requires external devices whereas the IP-PBX system is highly integrated.
- IP-PBX system is highly user friendly because of GUI compared to traditional PBX system.

3. ASTERISK PLATFORM

Now a day's most of the businesses are migrating to IP-PBX system instead of traditional PBX system because of low cost and high reliability. One of the most reliable IP-PBX is Asterisk Platform. Asterisk is released as open source under the GNU general public license (GPL) platform for IP PBX deployments. It provides all the features of the PBX using software and makes use of the LINUX environment. Commercial licensing is available from Linux Support Services, Inc. (http://www.linux-support.net) for applications in which the GPL is inappropriate.

Unlike many modern "soft switches", Asterisk can use both traditional TDM technology and packet voice (Voice over IP and Voice over Frame Relay) protocols. Calls switched on TDM interfaces provide lag-less TDM call quality, while retaining interoperability with VoIP packetized protocols.

To understand the basic difference between VoIP calls and ordinary phone calls, it is important to compare them with each other.

Ctourdendies dintenferen
 Standardized interfaces
• Lots of internal state (i.e., each
switch & other network nodes)
• Built in services by the network
(hard to add new services)
Centralized control
Clear operator role

Table 1: Comparison between VoIP and Ordinary Telephony

The characteristics of Asterisk are [8],

- Supports for traditional analog telephony devices and digital telephone equipment.
- Supports for major VoIP protocols such as SIP, H.323, MGCP etc.
- Its own specific protocol IAX2 is used to communicate between the server and Asterisk.

3.1 Session Initiation Protocol (SIP)

Session Initiation Protocol is the IETF's standard for establishing VOIP connections. It is an application layer control protocol for creating, modifying and terminating sessions with one or more participants

[18]. The architecture of SIP is similar to that of HTTP (client-server protocol). SIP has INVITE and ACK messages which define the process of opening a reliable channel over which call control messages may be passed. SIP makes minimal assumptions about the underlying transport protocol. This protocol itself provides reliability and does not depend on TCP for reliability. SIP depends on the Session Description Protocol (SDP) for carrying out the negotiation for codec identification. The services that SIP provides include [19].

- User Location: determination of the end system to be used for communication
- Call Setup: ringing and establishing call parameters at both called and calling party
- User Availability: determination of the willingness of the called party to engage in communications
- User Capabilities: determination of the media and media parameters to be used

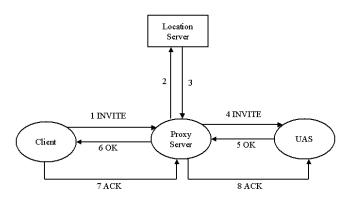


Figure 2: Sample SIP operation [19]

3.2 H.323 Standard

This is the ITU-T's (International Telecommunications Union) standard approved in 1996 used to promote Voice over IP service. H.323 is considered to be the standard for interoperability in audio, video and data transmissions, Internet phone and voice-over-IP (VoIP). It provides capability of addressing call control and management for both point-to-point and multipoint conferences as well as gateway administration of media traffic, bandwidth and user participation.

3.3 Media Gateway Control Protocol (MGCP)

MGCP is used for migration from PSTN to IP telephony, ISPs, and carriers by converting TDM circuits into voice packets. It is a protocol that defines communication between call control elements (Call Agents) and telephony gateways [2]. Protocol operates between a Media Gateway (MG) and a Media Gateway Controller (MGC), also known as Call Agents or Soft Switches, allowing the Media Gateway Controller to

control the Media Gateway. MGCP is considered as part of the convergence movement that brings voice and data together on packet-switched Internet.

3.4 Supporting Protocols

SIP works in conjunction with RSVP (Resource Reservation Protocol), RTP/RTCP (Real-time Transport Protocol), RTSP (Real-time Streaming Protocol), SAP (Session Announcement Protocol) and SDP (Session Description Protocol). RTP/RTCP is used for transporting real time data, RSVP for reserving resources, RTSP for controlled delivery of streams, SAP for advertising multimedia sessions and SDP for describing multimedia sessions [19]. H.323. too works in conjunction with RTP and RTCP (Real-time Control Protocol). The present day voice gateways usually compose of two parts: the signaling gateway and the media gateway. The signaling gateway communicates with the media gateway using MGCP (Media Gateway Access Protocol). MGCP can interoperate with both SIP and H.323.

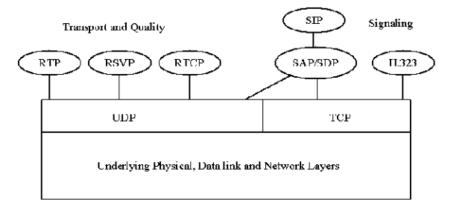


Figure 3: Supporting protocols for H.323 and SIP

4. ASTERISK PBX ARCHITECTURE

Asterisk architecture is fundamentally very simple and configured as the core of an IP or hybrid PBX, switching calls, managing routes, enabling features, and connecting callers with the outside world over IP, analog (POTS), and digital (T1/E1) connections. Asterisk runs on Linux, Mac OS X, Open BSD, FreeBSD and Sun Solaris and provides all features that are available in the traditional PBX system. Asterisk Telephony applications include features such as call bridging, conferencing, voicemail, auto attendant, custom IVR scripting, call parking, intercom and more. Asterisk has been carefully designed for maximum flexibility. Most of Asterisk's usefulness and flexibility come from the applications, codecs, channel drivers, file formats, and more, which plug into Asterisk's various programming interface [12].

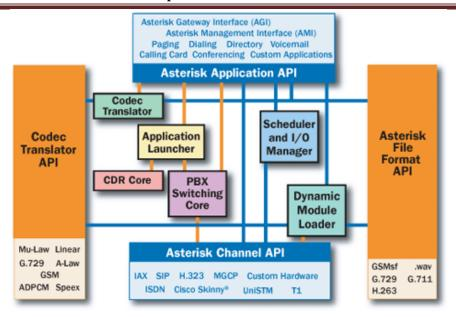


Figure 4: Architecture of Asterisk PBX

5. EXPERIMENTAL RESULTS

In this section we present measurements of various parameters of proposed Voice over IP-PBX system. Voice over IP (VoIP) is susceptible to network behaviors, referred to as delay and jitter, which can degrade the voice application to the point of being unacceptable to the average user. Prior to deploying VoIP applications, it is important to assess the delay, jitter, and packet loss on the data network in order to determine if the voice applications work. The delay, jitter, and packet loss measurements can then aid in the correct design and configuration of traffic prioritization, as well as buffering parameters in the data network equipment.

5.1 The Goals of the Measurements

The goals of the measurements were four-fold:

- To gain understanding of the delay behavior of IP Voice;
- To measure the overall packet loss in VoIP links;
- To measure the total end-to-end delay (max. delta) including the processing delays at the workstations;
- To test the maximum inter-arrival jitter estimation of RTP in a new environment: IP Switching.

5.2 Choosing the Measurement Environments

In a VoIP PBX system, the main components are soft phones, Asterisk Call Manager and Wireless LAN. The Asterisk Call Manager software is the call-processing component of the Unified Communications

IJITE Vol.03 Issue-01, (January 2015) ISSN: 2321-1776 Impact Factor- 3.570

system. It is an open source IP telephony call-processing solution. We are interested in IP voice delay, delay variance characteristics, maximum jitter and packet loss. These parameters are strongly affected by the type and amount of other traffic in the network. And hence we tried to put some load on our IP PBX server by originating more number of calls.

In this experiment, six IP PBX extensions (5000 to 5006) are created in the Asterisk server database that means six users are created in to the PBX system. A real-time VoIP traffic is generated by originating more number of VoIP calls using soft phone software named X Lite/CSipSimple. It is VoIP Telephony software which is not designed to simply duplicate the traditional telephone system. It is a suite of instant messaging and internet telephony software. PBX users can send and receive voice calls to or from other users on the Wireless LAN. In this test case, three calls are originated one after other. A simple test bed was setup to transmit the voice packets through Asterisk Call Manager which is installed on Asterisk server computer connected to the Wireless LAN. One client is used to initiate calls and the other one receives calls on Wireless LAN with the help of soft phones.

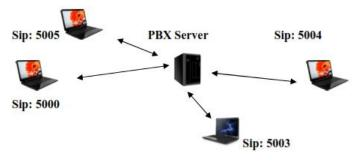


Figure 5: Measurement test bed setup

5.3 Data Capture and Analysis Tools

Wireshark is the primary protocol analysis software used to decode the trace file. From the decoded data, call setup processes and QoS parameters such as Maximum Delay, Maximum Jitter, Packet Loss and protocol mix of VoIP traffic can be determined. Wireshark is a popular network analyzer widely used by network professionals for troubleshooting, analysis, software and protocol development, and teaching. It reads packets from either the network or a trace file, decodes them, and presents them in an easy to understand format.

ne hat easy to Capi	1 12 2 0 cBXIV22 form na Line - Gurlyan - Statistics	Telephone Tools (inter	uh Bup		
0 & 🖌 🛋 A E	0 2 2 4	• 수 🗳 🗧 🗶 🗐	📕 ର୍ଗ୍ର୍ଆ	慶元 26 於 13	
the:		- 1	spressoral liter Apply	wh.	
a Tex	Source	Distinction		56	
217-14.425341000	192,188,41,1	192,168,41,41	ETF	214 FT TTU-T 6.411 PCRU, SSEC 0x480/3059, Sec 26546, Time 1440	
215 14,930690000		100.121.250.149	KTP	214 FT-ETU-T 6. (11 PCNA, SSRC-0x.0151457, Sec-7, Time-87/354113	
219-34,970839000	192, 188, 43, 41	100.121.250.149	ATP:	214 PT-LTU T C./11 PCMA, SSRC-0x3C151457, S2C-8, Timt-8//5842/3	
220 34, 974118000	192, 168, 43, 1	132.168.43.41	KII'	214 PT=LT0_T_C, 711_PCR0, SSRC=0x78076059, Scc=28584, PT=e=1600	
221 34, 991704000		100.121.250.149	KII'	214 PT=110 T G.711 PCMA, SERC=0x3c151457, Sec=9, T1mc=877554488	
222 34,998247000		132.168.43.1	STL/SOF	927 Mcquest: LWVLHL sip:50044192.168.48.1:58288;cb, in dialog	
223 35.012856000		100.121.250.149	KIF	214 PT=110 T G.711 PGRA, SERC=0x3c151457, Sec=10, Tfne=877584598	
221 35.015461000	197, 168, 43, 1	137,168,43,41	FIF	214 PT-FT0-FT64 711 PTR0, SNRC-0x78079059, SPC-28535, 1109-1760	
225 35.015770000	192, 168, 43, 1	192.168.43.41	KIP	214 PT 110-1 6.711 PCR0, SERC 0x73075059, Sag 28536, 11%4 1920	
218 15:002345000	192, 188, 43, 41	100.121.250.149	ETP	214 PT ETU-T G. (11 PCNA, SSRC 0x3C151/57, Sec 11, Time 8//584/53	
217 15:0528/5000	192, 188, 43, 41	100.121.250.149	ETP	214 PT ETU-T G. (11 PCNA, SSRC 0x3C151/57, Sec 12, Time 8//584013	
228 15:0659/5000	192,188,41,1	192,168,41,41	ETF	214 FT FTH-T 6.411 FCNH, SSEC 0x490/3059, Seq 26517, Time 2000	
229 15.0651/1000	192,188,41,1	192,168,41,41	ETF	214 FT FTH-T 6, 411 FCRH, SSEC 0x4 80/3059, Sec 26548, Time 2240	
210115-065212000	192,188,41,1	192,168,41,41	ETF	214 FT FTH-T 6, 411 PCRH, SSEC 0x4 84/3059, Sec 25549, Time 2400	
221 02 70712 04001	102.110.42.31	1/01/221 /255 140	ETT	214 INTERNET A 214 DOM: CODOLAWARI (1237) CARLEY TRANSPORTATION	
				- P	
Ltherret 11, Src:		92.168.43.41 (132.1	68.43.41), UST: 100	8:31:90 (4e:21-00:03:31:90) 9:121:250.149 (100-121:250.149)	
		7355 (57956), Est P	ort: 4000 (4000)		
user catagram inte es 4e an 80 de an	ocol, snollone: 57 Belye es ids 4ely	76 10 08 00 45 00	N1. 1 LV E.		
user catagram inco cos 4e an do do an 510 do re Sh 11 ob	0001, src 10mt: 57 90 /0 05 33 40 / 10 85 11 - 54 43 /	ns to be of 45 of m 78 2h 21 64 75	901.)LvE. [3bdy		
User catagram inco cos 4e an 80 do an 510 do r8 55 11 do 20 fa 95 e2 51 01	0001, src (ort: 5) 00 /0 02 ds 40 / 00 85 11 54 53 / 140 05 bt (b) 61 f	76 00 08 00 45 00 m 28 25 23 64 79 80 20 00 10 21 44	982. [LvE. [
Liser catagram inco 100 40 21 30 db 31 100 00 48 56 11 00 100 fa 96 62 56 11 100 04 61 36 15 14 100 04 61 36 15 44	0001, src iont: 57 90 /c et ds 40 / 00 85 11 34 53 / 40 00 64 66 61 51 / 37 et 75 71 17 0 da d1 d5 da et 6	76 (0 08 03 45 00 m 28 26 21 64 74 80 20 00 10 21 44 20 64 65 73 66 56 80 64 65 73 66 50	95. 2. J Lv E. J. R. Doly d		
LSCF C2T200720 1100 503 46 21 40 d3 51 504 60 68 56 11 00 505 64 61 86 15 14 505 64 61 86 15 14 505 67 56 57 56 53	ocol, and iont: 57 90 Ye oc do 40 Y at 00 bit 104 Pa y at 00 bit bit en e 37 oc 75 71 f7 o da do de do de o 60 f8 of 14 60 0	76 (0 56 05 45 05 r0 78 26 21 64 74 80 20 50 10 4 4 e9 24 ec 15 66 50 e4 e4 e7 df e7 fy 6e 15 f7 r0 e7 ec	NS2. E. 3		
Loop cottagnal index (0) 40 m 2 for du m (1) 60 m 2 for 10 m (2) 64 m 2 for 10 (3) 64 m 2 for 10 (3) 64 m 2 for 10 (4) 7 for 37 for 32 (5) 7 for 37 for 32 (5) 7 for 30 m 2 for 30 (5) 7 for 30 m 2 for 30 m 2 for 30 (5) 7 for 30 m 2 for 30 m 2 for 30 (5) 7 for 30 m 2 for 30 m 2 for 30 m 2 for 30 (5) 7 for 30 m 2 for 30	0001, src (0000, 50 35,40,7 90, 71, etc. 35,40,7 91, 80, 11, 34, 23,4 34,20,7 91, 20, 11, 11, 12, 23,4 34,00,1 92, 75, 20, 11, 11, 12, 23,4 34,00,1 93, 20, 12, 12, 12, 12, 12, 12, 12, 12, 12, 12	/e (0 08 00 45 00 19 28 2h 23 64 74 29 20 00 10 24 44 29 64 65 73 66 56 84 84 82 dF er f3 66 75 17 75 67 65 85 85 16 17 85 80	981.		
Loor catagram into 10 4e 21 80 db 31 10 60 45 56 11 00 20 64 61 36 15 14 30 64 61 36 15 14 40 56 56 57 56 35 60 75 65 57 56 35 60 75 66 57 56 75 70 46 65 75 67 55 75 71 46 67 55 75 67 55 71 46 67 55 71 56 57 71 56 57 71 56 57 72 56 57 73 56 57 74 56 57 75 57 75 56 57 75 56 57 75 56 57 7	0001, src iDrt: 57 90 /1 ct d3 4c / on 85 11 M4 35 91 M4 35 / at 00 M4 M4 34 45 16 57 ct 75 71 47 c d4 d4 d4 d5 46 46 66 43 c7 44 6c 6 N4 d5 / 5 67 5 c7 44 8c 6 5 67 5 c7 47 85 7	AN COUNT OF A COUNT O	901.]. LVC. [344 		
Loor catagram into 10 4e 21 80 db 31 10 60 45 56 11 00 20 64 61 36 15 14 30 64 61 36 15 14 40 56 56 57 56 35 60 75 65 57 56 35 60 75 66 57 56 75 70 46 65 75 67 55 75 71 46 67 55 75 67 55 71 46 67 55 71 56 57 71 56 57 71 56 57 72 56 57 73 56 57 74 56 57 75 57 75 56 57 75 56 57 75 56 57 7	0001, src iDrt: 57 90 /1 ct d3 4c / on 85 11 M4 35 91 M4 35 / at 00 M4 M4 34 45 16 57 ct 75 71 47 c d4 d4 d4 d5 46 46 66 43 c7 44 6c 6 N4 d5 / 5 67 5 c7 44 8c 6 5 67 5 c7 47 85 7	no corps of 45 00 min 22 2h 21 64 74 80 20 00 10 21 4 4 60 24 00 10 21 4 4 60 24 00 10 21 64 60 51 17 10 67 60 51 61 14 17 60 40 53 61 50 73 41 40 75 60 59 73 41 40	85		
Loor school at in or 00 46 21 50 db 31 10 60 46 50 11 00 10 60 46 10 10 11 10 80 46 21 30 15 44 10 10 46 21 30 15 44 10 10 46 15 45 10 10 10 46 15 45 10 10 10 10 46 15 45 10 10 10 10 46 45 10 10 10 10 46 45 10 10 10 10 45 45 10	occl, and ipme: 57 set A: et als 4e also find 80 find 80 find 80 find 80 find 81 fi	AN CO DE CO 45 CO mi 22 2h 21 G4 T4 50 20 20 10 11 A 50 20 20 10 10 A 50 20 20 10 A 50 20 20 10 A 50 20 20 10 A 50 20 20 20 20 20 20 50 20 20 20 20 20 50 20 20 20 20 20 50 20 20 20 20 50 20 20 20 20 50 20 20 20 50 20 20 20 50 20 20 50 20 20 50 20 20 50 20 20 50 20 20 50	901.]. LVC. [344 		
USCF CEERING AN I FOR CEERING AND AN I AN I AN I CEERING AN I	eccl, src int: 57 90, 71, ed. 33, 40, 7 00, 80, 11 14, 35, 40, 7 00, 80, 11 14, 35, 40, 7 10, 10, 11 10, 10, 11 10, 20, 11 10, 20, 11 10, 10, 10, 10, 10 10, 10, 10, 10, 10 10, 10, 10, 10, 10 10, 10, 10, 10, 10 10, 10, 10, 10, 10, 10 10, 10, 10, 10, 10, 10, 10 10, 10, 10, 10, 10, 10, 10, 10, 10, 10,	76 00 28 00 45 00 min 2 3h 71 62 78 20 2h 71 62 78 20 40 00 78 62 78 20 44 60 78 62 78 20 44 60 78 62 78 20 44 60 78 64 78 20 45 78 65 80 21 2	98. 2. Lv., C. 9		
Locy company in the c	eccl, arc prt: S 9.0 2.0 3.0 4.0 9.0 2.0 3.0 4.0 9.0 2.0 3.0 4.0 7.0 9.0 2.0 3.0 7.0 7.0 7.0 9.0 2.0 7.0	76 00 28 00 45 00 min 2 3h 71 62 78 20 2h 71 62 78 20 40 00 78 62 78 20 44 60 78 62 78 20 44 60 78 62 78 20 44 60 78 64 78 20 45 78 65 80 21 2	N: 1		
Loor schoopras into 40 40 at 50 db 31 10 60 48 th 11 00 10 60 48 th 11 00 10 61 48 th 10 10 10 61 48 th 10 10 10 10 41 30 15 44 10 10 10 41 30 15 44 10 10 40 45 50 57 50 57 10 10 46 45 50 57 50 57 10 10 46 45 50 50 50 50 10 10 46 45 50 50 50 10 10 16 45 46 50 10 16 16 45 46 50 10 16 16 45 46 50 10 16 16 16 16 10 16 16 16 10	eccl, arc prt: S 9.0 2.0 3.0 4.0 9.0 2.0 3.0 4.0 9.0 2.0 3.0 4.0 7.0 9.0 2.0 3.0 7.0 7.0 7.0 9.0 2.0 7.0	76 00 28 00 45 00 min 2 3h 71 62 78 20 2h 71 62 78 20 40 00 78 62 78 20 44 60 78 62 78 20 44 60 78 62 78 20 44 60 78 64 78 20 45 78 65 80 21 2	98. 2. Lv., C. 9		
Locy company in the c	eccl, arc prt: S 9.0 2.0 3.0 4.0 9.0 2.0 3.0 4.0 9.0 2.0 3.0 4.0 7.0 9.0 2.0 3.0 7.0 7.0 7.0 9.0 2.0 7.0	76 00 28 00 45 00 min 2 3h 71 62 78 20 2h 71 62 78 20 40 00 78 62 78 20 44 60 78 62 78 20 44 60 78 62 78 20 44 60 78 64 78 20 45 78 65 80 21 2	N: 1		
Locy company in the c	eccl, arc prt: S 9.0 2.0 3.0 4.0 9.0 2.0 3.0 4.0 9.0 2.0 3.0 4.0 7.0 9.0 2.0 3.0 7.0 7.0 7.0 9.0 2.0 7.0	76 00 28 00 45 00 min 2 3h 71 62 78 20 2h 71 62 78 20 40 00 78 62 78 20 44 60 78 62 78 20 44 60 78 62 78 20 44 60 78 64 78 20 45 78 65 80 21 2	N: 1		

Figure 6: Wireshark captured file

Wireshark was chosen as the tool to use because it is an actively-maintained open source program and

its graphical user interface is easily configurable and easy to use.

Following are the primary features to be utilized from Wireshark:

- It can capture data from the network or read from a captured file.
- It supports Tcpdump format capture filters.
- It runs on over 20 OS platforms, both UNIXbased and Windows.

It suppots over 480 protocols, and because it is open source, new ones are contributed very frequently.

5.4 Results: In this section, experimental results of test bed have been discussed along with the statistics are presented in detail.

5.5 Statistics

The information in the trace files of Wireshark is summarized in Table 2. In this experiment, a trace of three calls has been collected with approximately two minutes of voice data for each call. The traffic was captured from all the three bidirectional calls.

Attributes	Measured Values
Max. Delta	68.74 ms
Max. Jitter	13.23 ms
Lost RTP Packets	0 (0.00%)

Table 2: Overall statistics for the trace

CONCLUSION AND FUTURE SCOPE

The performance of IP PBX system is monitored on real-time basis and the performance (QoS) parameters are measured experimentally and are compared with the standard QoS parameters. Thus we can conclude that the measured values of QoS parameters are within the specified limits and hence proposed IP PBX system can be implemented in real-time environments. Lots of additional services can be implemented in the existing setup. These services may include interconnection with PSTN and Internet, advanced speech, web, and streaming video capabilities, Interactive Voice Response (IVR) services and many more. The total number of extension also can be increased with the help of dedicated PBX server.

REFERENCES

- [1] Bur Goode, "Voice over Internet Protocol (VoIP)," in Proceedings of the IEEE, Vol. 90, issue-9, September 2002
- [2] Anoop Kumar K. and Tanu Malhotra, "A Multi-Signalling Protocol Architecture for Voice over IP Terminal," *in IEEE Infocom, 2004*
- [3] Wenyu Jiang, Jonathan Lennox, Sankaran Narayanan, Henning Schulzrinne, Kundan Singh, and Xiaotao Wu, "Integrating Internet Telephony Services," *in IEEE Internet Computing, May-June 2002*
- [4] Gabriel Predusca, Denisa Circiumarescu, Sabin Bucur, Lucian Nastase, "Experimental Study For Quality of Service in Voice Over IP," in Scientific Bulletin of the Electrical Engineering Faculty, Year 11 No. 2 (16) ISSN 1843-6188

- [5] Carlton Andre Thompson, Haniph A. Latchman, Nathan Angelacos, Bharath Kumar Pareek, "A Distributed IP-Based Telecommunication System Using SIP," in International Journal of Computer Networks & Communications (IJCNC), Vol.5, No.6, November 2013
- [6] Mohsen Gerami, "Wireless IP telephony," in (IJCSIS) International Journal of Computer Science and Information Security, Vol. 7, No. 2, 2010
- [7] Thom Stond, Richard Alena, Marjory Johnson, "IP Telephony for Interplanetary Exploration," in IEEE Aerospace Conference Proceedings, 2004
- [8] X. Wan (Ed.): Electrical Power systems and computers, LNEE 99, pp. 752-757. Springerlink.com
- [9] Alec Vugrinec, Saso Tomazic, "IP telephony from a user perspective," in 10th Mediterranean Electro technical Conference, MEleCon, 2000, Vol. I
- [10] Miguel Edo, Miguel Garcia, Carlos Turro and Jaime Lloret, "IP Telephony development and performance over IEEE 802.11g WLAN," in Fifth International Conference on Networking and Services, 2009
- [11] M. Bearden, L. Denby, B. Karacali, J. Meloche, D. T. Stott, "Assessing Network Readiness for IP Telephony," in ICC 2002, IEEE International Conference, April-May 2002
- "Latency and QoS for Voice over IP," White Paper, SANS Institute InfoSec Reading Room, 2004. [12] Online Available: http://www.sans.org/readingroom/whitepapers/voip/latency-gos-voice-ip-1349
- [13] "Introduction to the Asterisk Open Source PBX," White paper, PBX Advanced Networking Lab, 2002. Online Available: http://downloads.asterisk.org/pub/ telephony/ asterisk/misc/asteriskwhitepaper.pdf
- [14] "Asterisk Home Page " Online Available: <u>http://www.asterisk.org/</u>
- [15] Leif Madsen, Jim Van Meggelen, and Russell Bryant,"Asterisk: The Definitive Guide", O'Reilly Media Inc., Third Edition, 2011, United States of America.
- [16] Paul Mahler, "VoIP Telephony with Asterisk", ISBN 09759992-0-6 Mahler, P.S.
- [17] Jim Van Meggelen, Leif Madsen, and Jared Smith, "Asterisk: The Future of Telephony," O'Reilly Media Inc., Second Edition, 2005, United States of America.
- [18] https://www.ietf.org/rfc/rfc2543.tx
- [19] http://www.cis.ohio-state.edu/~jain/cis788-99/voip protocols/index.html (1 of 20) [2/7/2000 10:47:54 AM].