SagarKarkhile^a G B Pokale^a (pokaleganesh@gmail.com) aDr D Y Patil School of Engineering,Pune,India-411035

Abstract

Recently, viscoelastic damping materials have also been used in rotor dynamic applications. For rotor stability improvement, viscoelastic bearing supports have been studied by some researchers. The dynamic behavior of visco-elastically supported bearing applications has been analyzed in this field. In day today life in most of the companies balancing and noise reduction problems are absolute due to better designing techniques of manufacturing. Vibration isolators are used for the reduction of machine vibration in every industry, so we are implementing isolation method.

1 INTRODUCTION

Vibration is a mechanical phenomenon hereby oscillations occur about an equilibrium point. The oscillations may be periodic such as the motion of a pendulum or random such as the movement of a tire on a gravel road.Vibratory systems comprise means for storing potential energy (spring), means for storing kinetic energy (mass or inertia), and means by which the energy is gradually lost (damper). The vibration of a system involves the alternating transfer of energy between its potential and kinetic forms.

1.3 Methods of Reducing Undesirable Vibration

Following basic methods exists for vibration control of industrial equipment, as detailed below;

- 1. Force Reduction
- 2. Mass Addition
- 3. Tuning
- 4. Isolation
- 5. Damping

2. LITERATURE REVIEW

Panda K. C., Dutt J. K.^[3] In their paper frequency dependent characteristics of the polymeric supports have been found simultaneously minimizing by the unbalanced response and maximizing the stability limit speed. Dutt, J.K. and Toi T.^[4] They used polymeric material in the form of sectors as bearing supports for improving the dynamic performance of rotor-shaft systems, which often suffer from two major problems (a) resonance and (b) loss of stability, resulting in excessive vibration of such systems. Polymeric material in the form of sectors has been considered in their work as bearing supports. Espindola J. J., et.al.^[6] Introduced a new approach for characterization of viscoelastic materials via generalized derivatives. N. Venugopal, et.al. ^[7] Applied Taguchi's concept of Orthogonal arrays for designing experiments to study the transmissibility ratio of viscoelastic materials and factors affecting it. M. I. Friswell, et.al. ^[8]In their paper used internal variable approach to model the viscoelastic material for the transient dynamic responses, and includes an

http://www.ijmr.net.in email id- irjmss@gmail.com

energy dissipation model. Carlos Alberto Bavastri, et.al.^[2] In their paper presented a numerical methodology for predicting the dynamic response of a simple rotor system in steady state, with bearings containing layers of viscoelastic material. H.G. Tillema,^[5]The excitation behavior of a bearing application under operating conditions can be efficiently simulated with a harmonic response analysis using a hybrid modeling approach.

2.1 Problem Definition

Presently all the mechanical system experiences vibration, in a varying magnitude. In today's world production reduction calls for speed increment. System working at higher speed faces vibrations. Generation service of vibration leads to mechanical failure, reduced performance & quality of product. This has become serious issue at all places. Till date engineers, designers & manufacturer are voyaging for the cost effective solution to arrest vibration. Many theories have been put forwarded so far & stepping success also being achieved. Furthermore a damping method using viscoelastic material is gaining attraction of researcher. A optimistic approach is still under investigation.

3.VISCOELASTIC MATERIALS:

3.1 Viscoelasticity:

Viscoelasticity is the property of materials that exhibit both viscous and elastic characteristics when undergoing deformation. Some phenomena in viscoelastic materials are:

1. If the stress is held constant, the strain with increases time (creep)⁽⁹⁾

- 2. If the strain is held constant, the stress decreases with time (relaxation)⁽⁹⁾
- 3. If cyclic loading is applied, hysteresis (a phase lag) occurs, leading to a dissipation of mechanical energy⁽⁹⁾

4 PLANNING OF EXPERIMENT

The selection of viscoelastic material is based on the properties, installation, replacement and cost. Out of this two, natural rubber is used for several applications. But flexible PVC is not used yet.

When Young's modulus was observed, it was found that flexible PVC having less value than natural rubber. Then this material was tested for stiffness in FEA. There it was found that natural rubber is stiffer than flexible PVC








Fig. 1 Viscoelastic material used for experimentation

A Monthly Double-Blind Peer Reviewed Refereed Open Access International e-Journal - Included in the International Serial Directories

> International Journal in IT and Engineering http://www.ijmr.net.in email id- irjmss@gmail.com

Table 1: Configuration of parameters under study

Para	Variables					
meter	1	2	3			
Visco elastic Mater ial	Natural rubber sheet with plain geometry	Natural rubber sheet with corrugated profile	PVC (polyvinyl chloride) sheet			
Thick -ness (mm)	3/6/9/12	12	3/6/9/12			
Speed (Freq.) rpm ofshaft	600/800/100 0/1200/ 1400	600/800/100 0/1200/ 1400	600/800/100 0/1200/ 1400			

4.1 EXPERIMENTAL SETUP

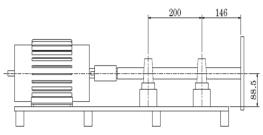


Fig. 1 Experimental setups block dia.

4.2 EXPERIMENTAL PROCEDURE

To increase the unbalance of system little mass of 20gm is added in the hole near circumference of disc. Readings are taken at motor, bearing 1 & bearing 2 on exciter & receiver side simultaneously. So that difference of vibration acceleration magnitude can be observed there itself.

5 RESULTS

5.1 Setup vibration Acceleration Magnitude without Isolator

Initially vibration acceleration magnitude of setup in without isolator condition is found out. Those magnitudes are then compared with vibration acceleration magnitudes with isolator condition.

(Note: All the readings tabulated in Exc. & Rec. column are vibration acceleration magnitudes in $m/s^2)$

5.2 Setup vibration Acceleration Magnitude with Natural Rubber as Isolator

Natural rubber is used as isolator and readings are taken.

5.3 Setup vibration Acceleration Magnitude with Flexible PVC as Isolator

Using similar cases for natural rubber, readings were taken for flexible PVC.

5.4 Setup Vibration Acceleration Magnitude with Corrugated Profile of Natural Rubber as Isolator

In this case, similar operations for previous two materials are carried out and readings are taken for 12 mm thickness.

Table 2 : Vibration acceleration magnitude in
without isolator condition.

CASE	RPM	Motor		Bearing 1		Bearing 2	
		EXC.	REC.	EXC.	REC.	EXC.	REC.
without isolator	600	1.56	2.68	6.69	1.89	7.69	1.51
	800	1.93	3.06	9.05	2.59	8.78	1.93
	1000	2.40	3.70	12.34	3.10	12.00	2.12
	1200	2.14	3.85	14.50	3.20	16.10	3.25
	1400	4.42	7.36	18.30	3.71	19.10	3.91

A Monthly Double-Blind Peer Reviewed Refereed Open Access International e-Journal - Included in the International Serial Directories

International Journal in IT and Engineering <u>http://www.ijmr.net.in</u> email id- irjmss@gmail.com

Vol.03 Issue-03, (March, 2015) Impact Factor- 3.570

Upcoming fig. shows plots for Bearing 1 at exciter & receiver side.

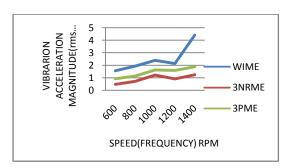


Fig. 2: vibration acceleration magnitude (rms value) mm/s² Vs Speed (frequency) rpm. (case 1, case 2, case 6 for motor exciter side)

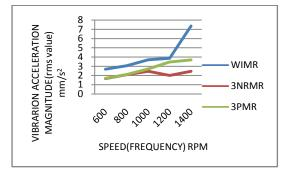


Fig. 3: vibration acceleration magnitude (rms value) mm/s² Vs Speed (frequency) rpm. (case 1, case 2, case 6 for motor receiver side)

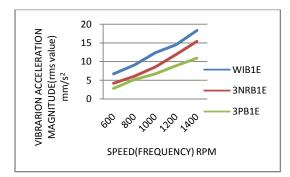
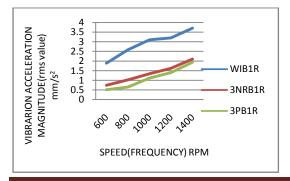
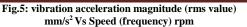


Fig. 4: vibration acceleration magnitude (rms value) mm/s² Vs Speed (frequency) rpm. (case 1, case 2, case 6 for bearing 1 exciter)





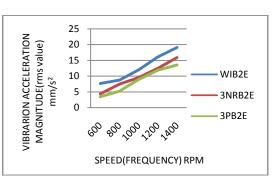


Fig.6:vibration acceleration magnitude (rms value) mm/s² Vs Speed (frequency) rpm. (case 1, case 2, case 6 for bearing 2 exciter)

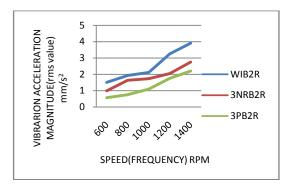


Fig.7:vibration acceleration magnitude (rms value) mm/s² Vs Speed (frequency) rpm. (case 1, case 2, case 6 for bearing 2 receiver)

6 CONCLUSION & FUTURE SCOPE

6.1 Conclusion

- 1. For motor at all thickness PVC gives better results than natural rubber, when compared for vibration magnitude, % reduction & variation in magnitude.
- 2. For all cases of natural rubber, variation in magnitude is more as compared to Flexible PVC material i.e. Flexible PVC gives less variation.
- 12 mm thickness of Flexible PVC material gives less variation in vibration magnitude, as compared to 3mm thickness. ie. as isolator thickness increase to 12 mm motor, bearing1 & bearing 2 gives less variation in

A Monthly Double-Blind Peer Reviewed Refereed Open Access International e-Journal - Included in the International Serial Directories

International Journal in IT and Engineering <u>http://www.ijmr.net.in</u> email id- irjmss@gmail.com

better magnitude (it is for machines whose operating speed range is more.)

- 4. When natural rubber with corrugated profile compared with other material at 3-12mm thickness, result of this material are poor than both of natural rubber & Flexible PVC in all cases.
- 5. At bearing 1 & bearing 2 for all thickness & all considered operating speed PVC gives better result when compared with natural rubber & corrugated profile of natural rubber for vibration magnitude, % reduction & variation in magnitude.
- 6. In single point we can conclude as, when PVC, natural rubber & corrugated profile of natural rubber, are used as isolator for same thickness PVC gives less vibration than other two isolator material.

6.2 Future scope

Some of the following important corrective actions are suggested for future work:

Varying thickness & geometry can be tested for more viscoelastic material.

- 1. For vibration isolation in different operating conditions like temperature, pressure, flexible PVC material can be tested. Furthermore it is to be tested in contamination.
- 2. In combination with various viscoelastic material flexible PVC can be tested as isolator.
- 3. Results of PVC for reciprocating machines also can be checked to analyze intermittent & impact stresses behavior of flexible PVC.

- 4. Elaborate for testing parameters, working condition, stress values & types.
- 5. By knowing the values of damping damping coefficient & critical damping coefficient or damping ratio or loss factor of isolator material force transmissibility can be found out.

7 REFERENCES

- 1. H.G. Tillema, Thesis Noise reduction of rotating machinerv bv viscoelastic bearing supports, University of Twente, Enschede, Netherlands, pp. 2-3, February 2003.
- 2. Carlos Alberto Bavastri, Euda Mara da S. Ferreira. Jose Joao de Espindola, Eduardo Marcio de O. Lopes, Modeling of Dynamic **Rotors with Flexible Bearings** due to the use of Viscoelastic Materials, Journal of the Brazil, Soc. of Mech. Sci. & Eng., 3(1), pp. 23-29, January-March 2008.
- 3. Panda, K.C., Dutt J.K., Design of **Optimum Support Parameters** for Minimum Rotor Response and Maximum Stability Limit, Journal of Sound and Vibration, 223 (1), pp. 1-21, May 1999.
- 4. Dutt, J.K.. Toi Т.. **RotorVibration** Reduction With Polymeric Sectors, Journal of Sound and Vibration, Vol. 262(4), pp. 769-793, May 2003.
- 5. H.G. Tillema, Noise Reduction Of Rotating Machinery Bv Viscoelastic Support, SKF Engineering & Research Centre BV Nieuwegein, in the PhD Netherlands, thesis, University of Twente, Enschede, The Netherlands February 2003
- 6. Espindola, J.J., Silva Neto, J.M. and Lopes, A Generalized Fractional Derivative

International Journal in IT and Engineering http://www.ijmr.net.in email id- irjmss@gmail.com

A Monthly Double-Blind Peer Reviewed Refereed Open Access International e-Journal - Included in the International Serial Directories

Approach	to	Viscoelastic	
Material		Properties	
Measurement,		Applied	
Mathematics	and	Computation,	
Vol. 164(2),	pp.	493-506, May	
2005.		-	

- N. Venugopal, C.M. Chaudhari, Nitesh P. Yelve, An Investigation on Vibration of Visco-elastic materials by Using Taguchi Method & ANOVA,NCRTM 2006.
- M. I. Friswell, J. T. Sawicki, D. J. Inman, A. W. Lees, The Response of Rotating Machines on Viscoelastic Supports, International Review of Mechanical Engineering (I.RE.M.E.), 1 (1), pp. 32-40, 2007.
- Snowdon, J.C., Rubberlike Materials, Their Internal Damping and Role in Vibration Isolation, Journal of Sound and Vibration, 2 (2), pp. 175-193, April 1965.

APPENDEX

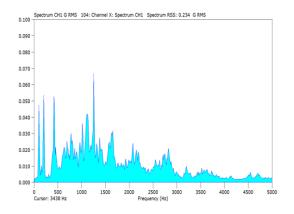


Fig. 8: Sample vibration spectrum.

ABBREVIATION

Case	Reading location				
structure	exciter	receiver			
Without					
isolator for					
bearing 1.	WIB1E	WIB1R			
3mm natural					
rubber for					
bearing 1.	3NRB1E	3NRB1R			
6mm natural					
rubber for					
bearing 1.	6NRB1E	6NRB1R			
9mm natural					
rubber for					
bearing 1.	9NRB1E	9NRB1R			
12mm					
natural					
rubber for					
bearing 1.	12NRB1E	12NRB1R			
3mm PVC					
for bearing					
1.	3PB1E	3PB1R			
6mm PVC					
for bearing					
1.	6PB1E	6PB1R			
9mm PVC					
for bearing					
1.	9PB1E	9PB1R			
12mm PVC					
for bearing					
1.	12PB1E	12PB1R			
12mm					
Natural					
rubber with					
corrugated					
profile for					
bearing 1.	12NRCPB1E	12NRCPB1R			

A Monthly Double-Blind Peer Reviewed Refereed Open Access International e-Journal - Included in the International Serial Directories

A Monthly Double-Blind Peer Reviewed Refereed Open Access International e-Journal - Included in the International Serial Directories International Journal in IT and Engineering <u>http://www.ijmr.net.in</u> email id- irjmss@gmail.com Page 166